

# Radio Communication Analyzer MT8821C

30 MHz to 3.8 GHz 3.8 GHz to 6.0 GHz (Option)





# **Tomorrow's Wireless Test Capability Today**

The Radio Communication Analyzer MT8821C is designed for R&D into mobile devices (User Equipment: UE), such as smartphones, tablets and M2M/IoT modules. It builds on the technologies of its popular predecessor, the MT8820C used worldwide by UE and chipset vendors. It operates as a base station simulator using standard call processing sequences compliant with test standards to support a versatile test lineup, starting with RF tests.



# More Efficient RF Testing Supporting LTE-Advanced UE Measurement

With the introduction of LTE-Advanced, wireless communications are starting to use Carrier Aggregation (CA) technology offering continuing extendibility to wider bandwidths and more frequency bands. Additionally, adoption of the latest in faster communications technologies, such as 2×2 and 4×4 Multiple Input Multiple Output (MIMO) to improve frequency usage efficiency, means that measurement technologies are also becoming increasingly complex.



Supports physical layer downlink maximum throughput 3.2 Gbps measurement\*



Supports LTE-Advanced 8CC 4×4 MIMO tests



Supports LTE-Advanced 4CC 2×2 MIMO tests in one unit



160 MHz wide frequency bandwidth (Generator/Analyzer) supports evolving UE technologies



Support RF measurement and IP data transfer test of LTE Category M1 and NB-IoT Category NB1,2



Supports tests of 5 GHz Unlicensed Band used by LAA and LTE-U



Supports tests of HPUE (High Power User Equipment) which is the specification to improve communication environment by increasing out put power of UE



Supports 5G NSA (Non-Standalone) tests by interlocking with Radio Communication Test Station MT8000A

\*: Under the condition of 8CC 4×4 MIMO (32 layer)

# MT8821C

Wireless Communication Tester for LTE-Advanced UE Development

LTE/LTE-Advanced W-CDMA/HSPA Cat-M/NB-IoT (Cat-NB1, 2) GSM/EGPRS TD-SCDMA/HSPA CDMA2000



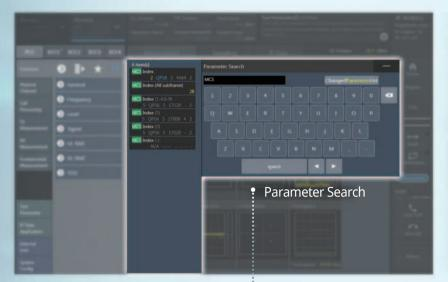


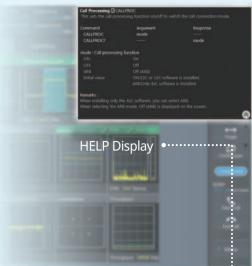
# **Enhanced GUI for Efficient Operability**

Better operability and visibility have been achieved using an enhanced next-generation GUI and easy-to-use large touch panel.

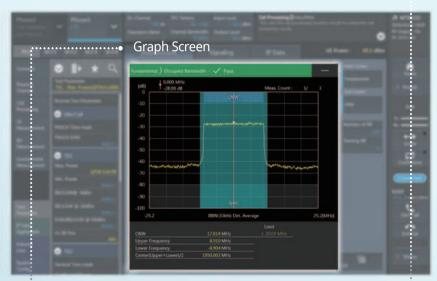
As well as operating screens by touching and swiping, easy operation is supported by one-touch switching between grouped/individual graph lists and results outline/detail displays.

Further, the efficiency of complex setting work is improved by a parameter search function, bookmarking function for commonly used parameters, and a function for setting test parameters using one-touch button operation.



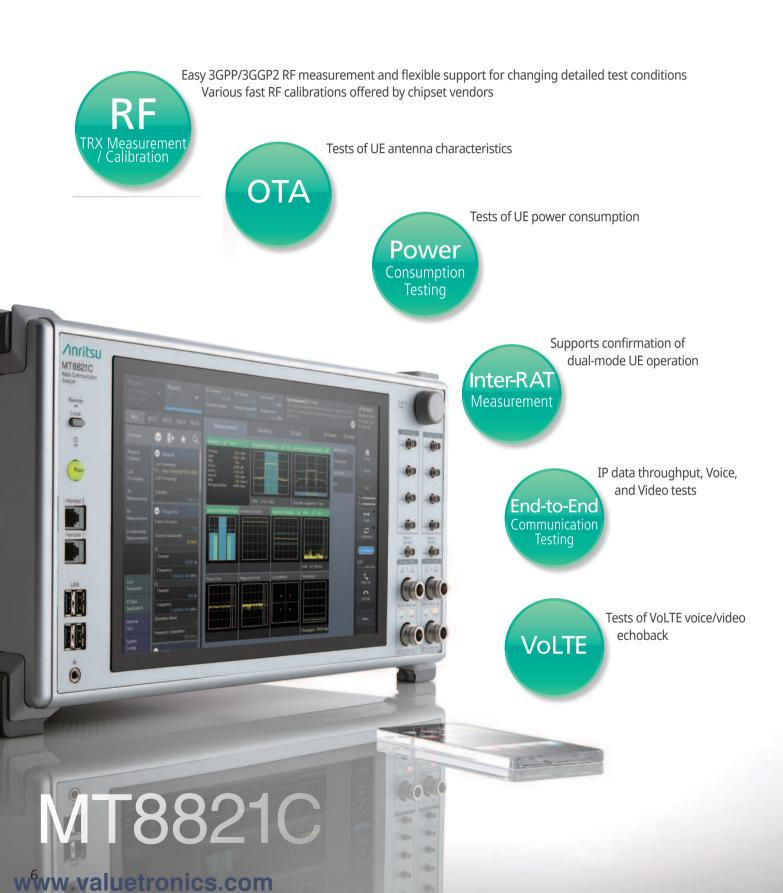








# The Wireless Communication Tester for Future UE Development



# **RF TRX Measurement**

# **3GPP UE RF Measurement**

The UE TRX characteristics must be evaluated for compliance with 3GPP/3GPP2 standards at chipset and UE development, evaluation, and acceptance testing by network operators, etc. UE circuits are becoming increasingly complex as more communications technologies and frequency bands are supported; with built-in support for the UE RF TRX tests compliant with the various communications standards, the MT8821C is the ideal test solution whatever the measurement scenario.

# Supported 3GPP/3GPP2 Standards

Support Systems	RF TRX Measurements
LTE FDD/TDD (DL CA 2CC/3CC/4CC/5CC/6CC/ 7CC/8CC, UL CA 2CC)	3GPP TS 36.521-1 Chapter 6, 7
Cat-M	
NB-IoT (Cat-NB1, 2)	
W-CDMA (HSPA, HSPA Evolution, (DB-)DC-HSDPA, 3C/4C-HSDPA, DC-HSUPA)	3GPP TS 34.121-1 Chapter 5, 6
GSM (GPRS, EGPRS)	3GPP TS 51.010-1 Chapter 12, 13, 14
TD-SCDMA (HSPA, HSPA Evolution)	3GPP TS 34.122 Chapter 5, 6
CDMA2000	3GPP2 C.S0011-C Chapter 3, 4 3GPP2 C.S0033-B Chapter 3, 4

# One-touch Settings and PASS/FAIL Judgment

With preset measurement parameters based on the 3GPP RF test standard cases, the MT8821C simplifies measurement. In addition, PASS/FAIL judgment of measurement results according to the test standard conditions is automated and results are confirmed at a glance.

Until now, LTE CA measurements have required complex Component Carrier (CC) settings, making operation difficult, but the MT8821C integrates multiple related parameters settings into one operation, greatly simplifying each operation stage to reduce setting operations and time.

For example, only the following three steps are required using the LTE measurement software to measure the 3GPP TS 36.521-1 6.5.2.1 Error Vector Magnitude (EVM):

- 1 Select test parameters
- 2 Start measurement
- 3 Confirm PASS/FAIL judgment

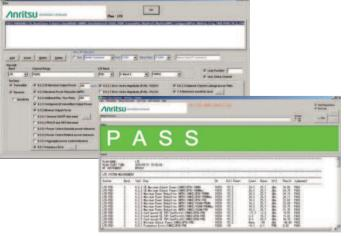


3GPP RF Test Example

# **Remote Control Sample Tool**

The MT8821C can be configured in an automated test system using either GPIB or Ethernet for remote control. Anritsu also provides the 3GPP RF test standard compliant automatic remote control sample tool.

Operation is as simple as selecting the required test case from RF test items in the remote control sample tool, so even new users can easily configure automated test environment.

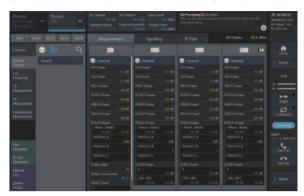


Remote Control Sample Tool

# **RF TRX Measurement** (continued)

# Flexible Parameter Setting

The MT8821C runs TRX measurements using parameters specified by the 3GPP/3GPP2 RF test standards. In addition, flexible parameter settings support both RF parametric and a range of protocol testing.



LTE Parameters

# **High Efficiency with Shorter Test Time**

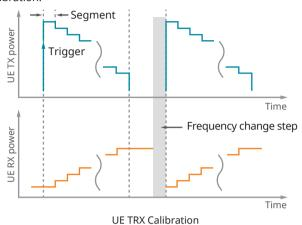
Test time is shortened for better efficiency by integrating multisystems (several communications technologies) into one test by leveraging functions such as Circuit Switched fallback (CSFB), Inter-RAT handover, etc. These functions support testing without needing to switch between tester RF connectors or power-down and up again repeatedly.



Test Example

# **RF Calibration**

Recent UE designs support multiple frequency bands, requiring a lot of time for RF calibration. With high-speed measurement supported by chipsets vendors, the MT8821C increases measurement efficiency by reducing time required for RF calibration.



# **Built-in Combiner**

With its built-in combiner, the MT8821C eliminates the need to configure a complex test system using external parts, as well as troublesome calibration.

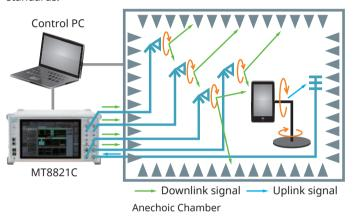
# MT8820C #1 (PCC, SCC1) MT8821C (PCC, SCC1/2) RX2\_p/s1/s2 Combiner (TX/RX1)\_p/s1/s2 LTE-Advanced CA UE MT8821C (PCC, SCC1/2) RX2\_p/s1/s2 LTE-Advanced CA UE

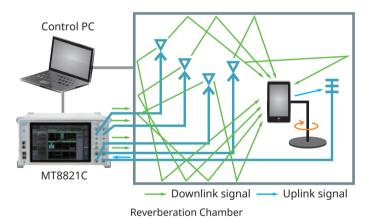
# **Functional Testing**

# Over The Air (OTA) Testing

The UE TRX performance is affected by factors such as the antenna form and characteristics. The OTA test measures the total UE TRX performance using actual radio waves reaching the antennas.

The MT8821C supports the various OTA vendor test system configurations in compliance with the 3GPP TS 34.114 and CTIA Total Radiated Power (TRP), and Total Radiated Sensitivity (TRS) test standards.

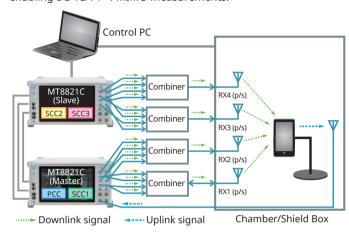




Moreover, it also supports the increasing number of test conditions demanded by higher antenna counts in UE units supporting LTE-Advanced CA and MIMO standards. Last, the shorter test time resulting from stable call processing performance is a key advantage of the MT8821C in various OTA test systems.

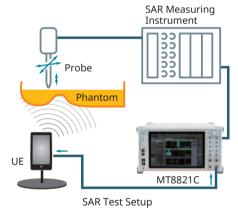
•			•
Support Systems	TRP	TRS	Comment
LTE FDD	<b>√</b>	<b>✓</b>	SISO, 2×2 MIMO, 4×4 MIMO, DL CA 2CC/3CC/4CC/5CC/6CC/7CC/8CC, UL CA 2CC
LTE TDD	~	<b>✓</b>	SISO, 2×2 MIMO, 4×4 MIMO, DL CA 2CC/3CC/4CC/5CC/6CC/7CC/8CC, UL CA 2CC
Cat-M	✓	✓	
NB-IoT	✓	✓	Cat-NB1, 2
W-CDMA	✓	✓	HSPA, HSPA Evolution, DC-HSDPA
GSM	✓	✓	
GPRS/EGPRS	✓	✓	
TD-SCDMA	✓	✓	HSPA
CDMA2000 1X	✓	✓	

Although one MT8821C unit can output up to 8 independent signals, DL 4CA 4×4 MIMO measurements require output of 16 signals. Using two linked MT8821C units supports unrestricted frequency allocation and bandwidth settings for all four CCs, enabling DL 4CA 4×4 MIMO measurements.



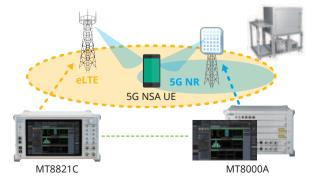
# **SAR (Specific Absorption Rate) Test**

The SAR test evaluates the amount of energy in the electromagnetic waves radiated from a UE that is absorbed by a jig called a 'phantom' mimicking the human body. This test is designed to protect the health of UE users from the effects of electromagnetic waves. The basic amount of absorbed energy is determined by the standard for each country and region. The MT8821C supports the SAR test for each type of communication system.



# 5G NSA (Non-Standalone) Testing

At the initial stage of 5G, NSA is considered as the main service form by many network operators who consider to realize 5G first network by adding 5G cell function to the existing LTE network. MT8821C can be the Anchor at 5G NSA call processing test by combining with Radio Communication Test Station MT8000A.

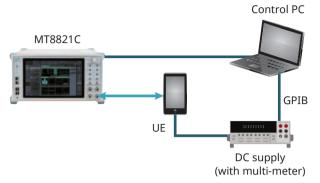


**NSA-NR Network Configuration Example** 

# Functional Testing (continued)

# **Power Consumption Testing**

Battery power consumption is a key point in differentiating chipsets and smartphones. As well as supporting the GSMA-defined power consumption tests, the MT8821C also supports power consumption tests at the maximum IP data throughput.

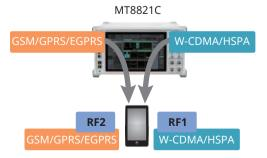


**Power Consumption Test** 

Category	Procedure	Support Systems	Packet Rate (bps)
		GSM	
	Standby Time Test	W-CDMA	
		LTE	
	MOMR: Talk Time Test	GSM	
Power	WOWK. Talk Tillle Test	W-CDMA	
	MTNR: Talk Time Test	GSM	
	WITHK. Talk Tillle Test	W-CDMA	
Consumption	Video Telephony Test	W-CDMA	
	Packet Switch Transfer Test (Download)	LTE	DL 5.16M, UL 5.54M @ 10 MHz
	Packet Switch Transfer Test (Upload)	LTE	DL 5.16M, UL 5.54M @ 10 MHz
	Packet Switch Transfer Test (Download/Upload)	LTE	DL 21.4M, UL 22.9M @ 10 MHz

# Inter-RAT Measurement, DSDA RF Testing

The all-in-one MT8821C can test two communications technologies simultaneously. As well as testing two UE units at the same time, it can also perform RF tests of a Dual SIM Dual Active (DSDA) dual-mode UE with two separate communications technologies for standby and communications. It also supports Inter-RAT tests reporting the TX powers of base stations using different communications technologies to the UE.



# **VoLTE Voice/Video Echoback Testing**

As Volte offering high-quality and low-latency voice calls becomes the de facto communications technology for recent UE, there is increasing demand for power consumption measurements during Volte calls as well as for confirmation of Volte call operations. However, setting the Volte IMS server is difficult.

With its built-in IMS server, the MT8821C reduces test preparation time and supports efficient VoLTE voice/video echoback tests, because the LTE measurement software GUI operations are also reflected at the IMS server.



# **End-to-End Communication Testing**

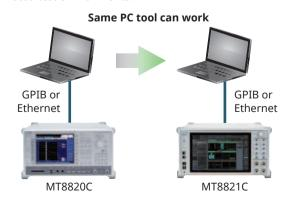
As well as evaluating UE RF performance, the MT8821C also supports functional tests, such as IP data throughput, audio/video tests, etc. Video calls between two UE units can be tested using one MT8821C with installed Parallel Phone measurement option. Furthermore, with its built-in application server function, smartphone and tablet IP data throughput tests require only the MT8821C and UE.



# **Backwards Compatibility**

# **Remote Command**

Since the MT8821C remote commands maintain good backwards compatibility with legacy MT8820 series, previously used remote tools are supported, helping reduce costs when configuring automated test environments.



# MT8820C to MT8821C Upgrade

Anritsu offers an upgrade path from the MT8820C to the MT8821C making full use of the existing MT8820C hardware and software to maximize previous investment in the MT8820C and keep MT8821C costs down.

# **Radio Communication Analyzer MT8821C Configurations**

# System Configurations/Options/Software

				_		1	T	1		1	T
Support Syst	ems	FDD L	TE TDD	Cat-M	NB-IoT	W-CDMA	GSM	TD-SCDMA	CDMA2000	HSPA	SEQ
Main Frame						321C Radio Com 12 Parallel Phor					
Unit Options		MT8821C-025 2r MT8821C-026 3r MT8821C-027 4t MT8821C-028 2r MT8821C-029 3r MT8821C-030 4t	d RF for Phone1 h RF for Phone1 nd RF for Phone2 d RF for Phone2		WITOOZICO	12 T UT UTICET THOS	-	-			
			_	_	_		MT8821C-011		MT8821C-043 CDMA2000 Time Offset CAL for GPS SG	-	_
	Soft ware	MX882112C LTE FDD Measurement Software	MX882113C LTE TDD Measurement Software	MX882116C LTE Category M1 Measurement Software	MX882117C NB-IoT Measurement Software	MX882100C W-CDMA Measurement Software	MX882101C GSM Measurement Software	MX882107C TD-SCDMA Measurement Software MT8821C-001	MX882102C CDMA2000 Measurement Software	MX882115C W-CDMA HSPA Evolution IP Data Transfer	MX882120C Sequence Measurement Software
Basic Configurations	Hard ware		nent Hardware			MT8821C-001 W-CDMA Measurement Hardware	MT8821C-002 TDMA Measurement Hardware	W-CDMA Measurement Hardware MT8821C-007 TD-SCDMA Measurement Hardware	MT8821C-003 CDMA2000 Measurement Hardware	MT8821C-008 LTE Measurement Hardware	_
	•	MX882164C LTE VoLTE Ech	oback	-	_	MX882100C-001 W-CDMA Voice Codec	MX882101C-001 GSM Voice Codec	MX882107C-001 TD-SCDMA Voice Codec	MX882102C-001 CDMA2000 Voice Codec	-	_
		MX882112C-010 LTE FDD Anchor for 5G NSA	MX882113C-010 LTE TDD Anchor for 5G NSA	MX882116C-006 LTE Category M1 IP Data Transfer	MX882117C-001 NB-IoT Category NB-2 Measurement Software	MX882100C-019 W-CDMA HSPA Measurement Software	MX882101C-011 EGPRS Measurement Software	MX882107C-011 TD-SCDMA HSDPA Measurement Software		MX882115C-001 DC-HSDPA IP Data Transfer	MX882120C-001 W-CDMA Measurement Software
		MX882112C-021 LTE-Advanced FDD DL CA Measurement Software	MX882113C-021 LTE-Advanced TDD DL CA Measurement Software		MX882117C-006 NB-IoT IP Data Transfer	MX882100C-032 DC-HSDPA Measurement Software		MX882107C-012 HSDPA Evolution Measurement Software			MX882120C-002 GSM Measurement Software
		MX882112C-022 LTE-Advanced FDD UL CA Measurement Software	MX882113C-022 LTE-Advanced TDD UL CA Measurement Software			MX882100C-033 DC-HSUPA Measurement Software		MX882107C-021 TD-SCDMA HSUPA Measurement Software			MX882120C-003 CDMA20000 Measurement Software
		MX882112C-031 LTE-Advanced FDD DL CA 3CCs Measurement Software	MX882113C-031 LTE-Advanced TDD DL CA 3CCs Measurement Software			MX882100C-034 4C-HSDPA Measurement Software					MX882120C-004 LTE Measurement Software
		MX882112C-041 LTE-Advanced FDD DL CA 4CCs Measurement Software	MX882113C-041 LTE-Advanced TDD DL CA 4CCs Measurement Software								MX882120C-005 TD-SCDMA Measurement Software
		MX882112C-051 LTE-Advanced FDD DL CA 5CCs Measurement Software	MX882113C-051 LTE-Advanced TDD DL CA 5CCs Measurement Software								
Options		MX882112C-061 LTE-Advanced FDD DL CA 6CCs Measurement Software	Measurement Software						_		
		MX882112C-071 LTE-Advanced FDD DL CA 7CCs Measurement Software	MX882113C-071 LTE-Advanced TDD DL CA 7CCs Measurement Software	_	_		_			_	
		MX882112C-081 LTE-Advanced FDD DL CA 8CCs Measurement Software	MX882113C-081 LTE-Advanced TDD DL CA 8CCs Measurement Software			_		_			
		MX882112C-011 LTE FDD 2×2 MIMO DL MX882112C-012 LTE FDD 4×4	MX882113C-011 LTE TDD 2×2 MIMO DL MX882113C-012 LTE TDD 4×4								_
		MIMO DL MX882112C-006 LTE FDD IP Data Transfer	MIMO DL MX882113C-006 LTE TDD IP Data Transfer								
		MX882112C-026 LTE-Advanced FDD DL CA IP Data Transfer MX882112C-036	MX882113C-026 LTE-Advanced TDD DL CA IP Data Transfer MX882113C-036								
		LTE-Advanced FDD DL CA 3CCs IP Data Transfer MX882112C-046 LTE-Advanced	LTE-Advanced TDD DL CA 3CCs IP Data Transfer MX882113C-046 LTE-Advanced								
		FDD DL CA 4CCs									

# **Radio Communication Analyzer MT8821C Panel Layout**

# **Front Panel**



- 1 Local Key Switches from remote control operation mode to local control mode.
- 2 Power Switch
  Turns on the power and illuminates green when
  MT8821C is operating (power on state).
- 3 Handset 1/2 Connector
  For connection to a handset used for voice call testing of Phone 1/2.
- 4 USB Connector
  Four USB 2.0 interface ports for connection to USB memory, mouse and keyboard.
- 5 **Ground Terminal** Functional ground terminal (electrostatic discharge).
- Display Displays MT8821C's operation screen, in which you can set measurement parameters and view measurement results, by touch operation.


7 Rotary Control

Rotate: Moves the cursor and selects parameters.

Press: Allows the selected parameter to be edited and saves the new parameter setting.

- 8 Phone 1/2\* Aux Output Connector RF output connectors for RF measurement of Phone 1/2.
- External SG Input Connector Input connector for RF measurement signals for Phone 1 from an external signal generator. The input signal is output from the Main connectors 1 and 2 by combining with output signals of Phone 1.
- External SA Output Connector Output connector for monitoring RF measurement signals for Phone 1 at the external measuring device.
- Phone 1/2 Main Connector Input/output connectors for RF measurement signals for Phone 1/2.

# **Rear Panel**



12 AC Inlet

AC power inlet for the power cable. With automatic voltage switching: 100 V(ac) to 120 V(ac)/ 200 V(ac) to 240 V(ac).

- 13 USB Connector
  - Two USB 3.0 interface ports for connection to USB memory, mouse, and keyboard.
- **14** Remote 1/2\*

For remote control of Phone 1/2 of MT8821C, via 10/100/1000BASE-T.

- 15 Application Server Port 1/2\*
  - Interface for IP data transfer test.
- 16 SSD Slot

Slot for a 2.5-inch SSD.

Aux Connector

ARB input/output interface for Phone 1/2.

- 18 VGA Connector
  - Output interface for an external monitor.
- 19 Reference Signal Output Connector Output connector for outputting reference signals from MT8821C.
- 20 Reference Signal Input Connector Input connector for inputting external reference signals.
- 21 Audio Input/Output Connector 1/2\* Input/output connectors for AF measurement of Phone 1/2 (valid when the Voice Codec and Audio Board options are installed).

22 GPIB Connector 1/2\*

For remote control of Phone 1/2 of MT8821C, via GPIB.

- 23 Frame Trigger Output Connector 1/2\* Output connectors for outputting frame-timing signals to an external device for Phone 1/2.
- 24 Event Trigger Output Connector 1/2\* Output connectors for outputting event-timing signals to an external device for Phone 1/2.
- 25 Event Trigger Input Connector 1/2\* Input connectors for inputting trigger signals from an external device to perform TX measurement of Phone 1/2, in synchronization with the external device.
- 26 1000BASE-T Port 1/2\* Interface for communication test of Phone 1/2. (for LTE)
- 27 10BASE-T Port 1/2\* Interface for communication test of Phone 1/2. (for W-CDMA, GSM, CDMA2000)
- 28 MEAS Port 1/2 Not available.
- Call Processing I/O Port 1/2\* Interface for call processing test of Phone 1/2.
- 30 RS-232C Port 1/2\* Interface for communication test of Phone 1/2. (for CDMA2000)
- ★: Enabled when Parallel Phone Measurement option installed in MT8821C.

# **Radio Communication Analyzer MT8821C Specifications**

Receiver  Frequency range: 30 MHz to 6.0 GHz (with MT8821C-019)  Maximum input level: +35 dBm (Main 1, 2) +10 dBm (SG Input)  Frequency Output frequency range: 30 MHz to 3.8 GHz 30 MHz to 6.0 GHz (with MT8821C-019)  Setting resolution: 1 Hz Accuracy: Depends on reference oscillator accuracy Output level Level range Main 1, 2: -140 to -10 dBm (Internal signal generator TX 1 output) -140 to -16 dBm (Internal signal generator TX 2, 3, or 4 output) (with MT8821C-025, 026, 027 or with MT8821C-012, 028, 029, 030)  Aux 1, 2, 3, 4: -125 to +5 dBm (Aux 2, 3, 4: With MT8821C-025, 026, 027 or with MT8821C-012, 028, 029, 030)  Resolution: 0.1 dB Level accuracy 10° to 40°C, After Cal Main 1, 2 Level: ≥-120 dBm, SG Input: Off
Maximum input level: +35 dBm (Main 1, 2)
Maximum input level: +35 dBm (Main 1, 2)
Frequency Output frequency range: 30 MHz to 3.8 GHz 30 MHz to 6.0 GHz (with MT8821C-019)  Setting resolution: 1 Hz Accuracy: Depends on reference oscillator accuracy Output level Level range Main 1, 2: −140 to −10 dBm (Internal signal generator TX 1 output) −140 to −16 dBm (Internal signal generator TX 2, 3, or 4 output) (with MT8821C-025, 026, 027 or with MT8821C-012, 028, 029, 030)  Aux 1, 2, 3, 4: −125 to +5 dBm (Aux 2, 3, 4: With MT8821C-025, 026, 027 or with MT8821C-012, 028, 029, 030)  Resolution: 0.1 dB Level accuracy 10° to 40°C, After Cal Main 1, 2 Level: ≥−120 dBm, SG Input: Off
Output frequency range: 30 MHz to 3.8 GHz 30 MHz to 6.0 GHz (with MT8821C-019)  Setting resolution: 1 Hz Accuracy: Depends on reference oscillator accuracy Output level Level range Main 1, 2: −140 to −10 dBm (Internal signal generator TX 1 output) −140 to −16 dBm (Internal signal generator TX 2, 3, or 4 output) (with MT8821C-025, 026, 027 or with MT8821C-012, 028, 029, 030)  Aux 1, 2, 3, 4: −125 to +5 dBm (Aux 2, 3, 4: With MT8821C-025, 026, 027 or with MT8821C-012, 028, 029, 030)  Resolution: 0.1 dB Level accuracy 10° to 40°C, After Cal Main 1, 2 Level: ≥−120 dBm, SG Input: Off
30 MHz to 6.0 GHz (with MT8821C-019)  Setting resolution: 1 Hz Accuracy: Depends on reference oscillator accuracy Output level Level range Main 1, 2: −140 to −10 dBm (Internal signal generator TX 1 output) −140 to −16 dBm (Internal signal generator TX 2, 3, or 4 output) (with MT8821C-025, 026, 027 or with MT8821C-012, 028, 029, 030)  Aux 1, 2, 3, 4: −125 to +5 dBm (Aux 2, 3, 4: With MT8821C-025, 026, 027 or with MT8821C-012, 028, 029, 030)  Resolution: 0.1 dB Level accuracy 10° to 40°C, After Cal Main 1, 2 Level: ≥−120 dBm, SG Input: Off
Setting resolution: 1 Hz Accuracy: Depends on reference oscillator accuracy Output level Level range Main 1, 2: -140 to -10 dBm (Internal signal generator TX 1 output) -140 to -16 dBm (Internal signal generator TX 2, 3, or 4 output) (with MT8821C-025, 026, 027 or with MT8821C-012, 028, 029, 030) Aux 1, 2, 3, 4: -125 to +5 dBm (Aux 2, 3, 4: With MT8821C-025, 026, 027 or with MT8821C-012, 028, 029, 030) Resolution: 0.1 dB Level accuracy 10° to 40°C, After Cal Main 1, 2 Level: ≥-120 dBm, SG Input: Off
Accuracy: Depends on reference oscillator accuracy Output level Level range  Main 1, 2: -140 to -10 dBm (Internal signal generator TX 1 output) -140 to -16 dBm (Internal signal generator TX 2, 3, or 4 output) (with MT8821C-025, 026, 027 or with MT8821C-012, 028, 029, 030) Aux 1, 2, 3, 4: -125 to +5 dBm (Aux 2, 3, 4: With MT8821C-025, 026, 027 or with MT8821C-012, 028, 029, 030) Resolution: 0.1 dB Level accuracy 10° to 40°C, After Cal Main 1, 2 Level: ≥-120 dBm, SG Input: Off
Output level  Level range  Main 1, 2: –140 to –10 dBm (Internal signal generator TX 1 output)  –140 to –16 dBm (Internal signal generator TX 2, 3, or 4 output)  (with MT8821C-025, 026, 027 or with MT8821C-012, 028, 029, 030)  Aux 1, 2, 3, 4: –125 to +5 dBm  (Aux 2, 3, 4: With MT8821C-025, 026, 027 or with MT8821C-012, 028, 029, 030)  Resolution: 0.1 dB  Level accuracy  10° to 40°C, After Cal  Main 1, 2  Level: ≥–120 dBm, SG Input: Off
Level range  Main 1, 2: –140 to –10 dBm (Internal signal generator TX 1 output)  –140 to –16 dBm (Internal signal generator TX 2, 3, or 4 output)  (with MT8821C-025, 026, 027 or with MT8821C-012, 028, 029, 030)  Aux 1, 2, 3, 4: –125 to +5 dBm  (Aux 2, 3, 4: With MT8821C-025, 026, 027 or with MT8821C-012, 028, 029, 030)  Resolution: 0.1 dB  Level accuracy  10° to 40°C, After Cal  Main 1, 2  Level: ≥–120 dBm, SG Input: Off
Main 1, 2: −140 to −10 dBm (Internal signal generator TX 1 output)  -140 to −16 dBm (Internal signal generator TX 2, 3, or 4 output)  (with MT8821C-025, 026, 027 or with MT8821C-012, 028, 029, 030)  Aux 1, 2, 3, 4: −125 to +5 dBm  (Aux 2, 3, 4: With MT8821C-025, 026, 027 or with MT8821C-012, 028, 029, 030)  Resolution: 0.1 dB  Level accuracy  10° to 40°C, After Cal  Main 1, 2  Level: ≥−120 dBm, SG Input: Off
-140 to -16 dBm (Internal signal generator TX 2, 3, or 4 output) (with MT8821C-025, 026, 027 or with MT8821C-012, 028, 029, 030)  Aux 1, 2, 3, 4: -125 to +5 dBm (Aux 2, 3, 4: With MT8821C-025, 026, 027 or with MT8821C-012, 028, 029, 030)  Resolution: 0.1 dB Level accuracy 10° to 40°C, After Cal Main 1, 2 Level: ≥-120 dBm, SG Input: Off
(with MT8821C-025, 026, 027 or with MT8821C-012, 028, 029, 030)  Aux 1, 2, 3, 4: −125 to +5 dBm  (Aux 2, 3, 4: With MT8821C-025, 026, 027 or with MT8821C-012, 028, 029, 030)  Resolution: 0.1 dB  Level accuracy  10° to 40°C, After Cal  Main 1, 2  Level: ≥−120 dBm, SG Input: Off
Aux 1, 2, 3, 4: −125 to +5 dBm  (Aux 2, 3, 4: With MT8821C-025, 026, 027 or with MT8821C-012, 028, 029, 030)  Resolution: 0.1 dB  Level accuracy  10° to 40°C, After Cal  Main 1, 2  Level: ≥−120 dBm, SG Input: Off
(Aux 2, 3, 4: With MT8821C-025, 026, 027 or with MT8821C-012, 028, 029, 030)  Resolution: 0.1 dB  Level accuracy  10° to 40°C, After Cal  Main 1, 2  Level: ≥-120 dBm, SG Input: Off
Resolution: 0.1 dB Level accuracy  10° to 40°C, After Cal Main 1, 2 Level: ≥-120 dBm, SG Input: Off
Level accuracy  10° to 40°C, After Cal  Main 1, 2  Level: ≥–120 dBm, SG Input: Off
Transmitter  10° to 40°C, After Cal Main 1, 2 Level: ≥–120 dBm, SG Input: Off
Main 1, 2  Level: ≥–120 dBm, SG Input: Off
Main 1, 2 Level: ≥–120 dBm, SG Input: Off
When outputting from either of Main 1 or 2.
Except effect of noise floor from the other internal signal generators.
±1.5 dB (Frequency < 350 MHz, Internal signal generator TX 1 output)
±1.0 dB, ±0.7 dB (typ.) (350 MHz ≤ Frequency ≤ 3.8 GHz)
±1.3 dB, ±1.0 dB (typ.) (3.8 GHz < Frequency ≤ 6.0 GHz)
Aux 1, 2, 3, 4
Level: ≥-110 dBm
±1.5 dB (Frequency < 350 MHz)
±1.0 dB, ±0.7 dB (typ.) (350 MHz ≤ Frequency ≤ 3.8 GHz)
±1.3 dB, ±1.0 dB (typ.) (3.8 GHz < Frequency ≤ 6.0 GHz)
Signal purity
Non-harmonic spurious: ≤–30 dBc (offset frequency: ≥100 kHz)
Harmonics: ≤–25 dBc
Reference oscillator
Frequency: 10 MHz
Start-up characteristics: ≤5 × 10 <sup>-8</sup> (10 min. after power-on referenced to frequency 24-hour after power-on)
Aging rate: $\leq 2 \times 10^{-8}$ /day, $\leq 1 \times 10^{-7}$ /year (referenced to frequency 24-hour after power-on)
Temperature characteristics: <5 x 10 <sup>-8</sup>
Reference Oscillator Frequency accuracy before shipment: ±2.2 × 10 <sup>-8</sup> (20° to 30°C, 1 hour after power-on)
Output connector: BNC-J, Level: TTL
External reference input
Frequency: 10 MHz or 13 MHz
Operating range: ±1 ppm
Display  12.1-inch WXGA, 1280 × 800 pixels, color TFT LCD
Touch panel: Projected capacitive type, multi-touch gestures

# **Radio Communication Analyzer MT8821C Specifications**

```
RF input/output
                            Main 1, 2
                              Connector: N-J, 50Ω (nom.)
                              VSWR: \leq 1.35 (30 MHz \leq Frequency < 350 MHz)
                                     \leq1.30 (350 MHz \leq Frequency < 450 MHz)
                                     \leq1.20 (450 MHz \leq Frequency \leq 1.6 GHz)
                                     ≤1.30 (1.6 GHz < Frequency ≤ 3.8 GHz) (Main 1)
                                     ≤1.30 (1.6 GHz < Frequency ≤ 2.7 GHz) (Main 2)
                                     ≤1.35 (2.7 GHz < Frequency < 2.9 GHz) (Main 2)
                                     \leq1.30 (2.9 GHz \leq Frequency \leq 3.8 GHz) (Main 2)
                                     ≤1.40 (3.8 GHz < Frequency ≤ 6.0 GHz)
                            Aux 1, 2, 3, 4
                              Connector: SMA-J, 50Ω (nom.)
                                SG output level: ≤-10 dBm
                                 ≤1.40 (30 MHz ≤ Frequency < 300 MHz)
Front-panel Connectors
                                 \leq1.30 (300 MHz \leq Frequency \leq 3.8 GHz)
                                 \leq1.60 (3.8 GHz < Frequency \leq 6.0 GHz)
                            SG Input
                              Connector: SMA-J, 50Ω (nom.)
                              VSWR: ≤1.40 (300 MHz ≤ Frequency ≤ 3.8 GHz)
                                     \leq1.60 (3.8 GHz < Frequency \leq 6.0 GHz)
                              Connector: SMA-J, 50Ω (nom.)
                              VSWR: \leq1.30 (300 MHz \leq Frequency \leq 3.8 GHz)
                                     ≤1.60 (3.8 GHz < Frequency ≤ 6.0 GHz)
                          Other
                            Handset 1, 2: For dedicated handset
                              Connector: RJ-12
                            USB
                              Connector: USB 2.0, 4 ports
```

# **Radio Communication Analyzer MT8821C Specifications**

Rear-panel C	Connectors	Reference signal  10 MHz Buf Out: For internal reference oscillator output Connector: BNC-J Frequency: 10 MHz Level: TTL  10 MHz/13 MHz Ref In: For external reference signal input Connector: BNC-J, SDΩ (norm.) Level: 20 dBm Control GPIB 1, 2: For remote control Interface function: SH1, AH1, T6, L4, SR1, RL1, PPO, DC1, DT1, C0, E2 Connector: GPIB (IEEE 488) Remote 1, 2: (Etchernet): For remote control Connector: Ry-45 (10/100/1000BASE-T) Data input/output Application Server 1, 2: For data transfer tests Connector: Ry-45 (1000BASE-T) RS-2322 (1, 2: For data transfer tests Connector: Ry-45 (1000BASE-T) RS-2322 (1, 2: For data transfer tests Connector: Ry-45 (1008ASE-T) Signal level: TTL, LVCMOS  10BASE-T 1, 2: For data transfer tests Connector: Ry-45 (100BASE-T) 1000BASE-T 1, 2: For data transfer tests Connector: Ry-45 (100BASE-T) 1000BASE-T 1, 2: For data transfer tests Connector: Ry-45 (100BASE-T) 1000BASE-T 1, 2: For data transfer tests Connector: Ry-45 (100BASE-T) 1000BASE-T 1, 2: For data transfer tests Connector: Ry-45 (100BASE-T) 1000BASE-T 1, 2: For data transfer tests Connector: Ry-45 (100BASE-T) 1000BASE-T 1, 2: For data transfer tests Connector: Ry-45 (100BASE-T) 1000BASE-T 1, 2: For data transfer tests Connector: Ry-45 (100BASE-T) 1000BASE-T 1, 2: For data transfer tests Connector: Ry-45 (100BASE-T) 1000BASE-T 1, 2: For data transfer tests Connector: Ry-45 (100BASE-T) 1000BASE-T 1, 2: For data transfer tests Connector: Ry-45 (100BASE-T) 1000BASE-T 1, 2: For data transfer tests Connector: Ry-45 (100BASE-T) 1000BASE-T 1, 2: For data transfer tests Connector: Ry-45 (100BASE-T) 1000BASE-T 1, 2: For data transfer tests Connector: Ry-45 (100BASE-T) 1000BASE-T 1, 2: For data transfer tests Connector: Ry-45 (100BASE-T) 1000BASE-T 1, 2: For data transfer tests Connector: Ry-50 (100BASE-T) 1000BASE-T 1, 2: For data transfer tests Connector: Ry-50 (100BASE-T) 1000BASE-T 1, 2: For data transfer tests Connector: Ry-50 (100BASE-T) 1000BASE-T 1, 2: For data transfer tests Connector: Ry-50 (100BASE-T) 1000BASE-T 1, 2
		Signal level: Analog RGB MEAS 1, 2: Not used Connector: RJ-45
Storage Device		2.5-inch SSD
Power Supply		100 V (ac) to 120 V (ac)/200 V (ac) to 240 V (ac) (250 V max.), 50 Hz/60 Hz
		≤1200 VA (with all options)  426 (W) × 221.5 (H) × 578 (D) mm (excluding projections)
Dimensions	and Mass	≤40 kg (with all options)
Environmen Conditions	tal	Temperature and Humidity Operating: +5° to +40°C, ≤90% RH (no condensation) Storage: -20° to +60°C, ≤85% RH (no condensation)
	EMC	2014/30/EU, EN61326-1, EN61000-3-2
CE	LVD	2014/35/EU, EN61010-1
	RoHS	2011/65/EU, EN50581
		1

Typical (typ.): Performance not warranted. Most products meet typical performance. Nominal (nom.): Values not warranted. Included to facilitate application of product.

# **Radio Communication Analyzer MT8821C Ordering Information**

Please specify the model/order number, name and quantity when ordering. The names listed in the chart below are Order Names. The actual name of the item may differ from the Order Name.

Model/Order No.	Name		Remarks
	Main frame		
MT8821C	Radio Communication Analyzer		
	Standard accessories		
	Power Cord:	1 pc	
P0031A	USB Memory:	1 pc	
W3753AE	MT8821C Operation Manual:	1 pc	USB memory
	Options		
MT8821C-001	W-CDMA Measurement Hardware		
MT8821C-002	TDMA Measurement Hardware		
MT8821C-003	CDMA2000 Measurement Hardware*1		
MT8821C-007	TD-SCDMA Measurement Hardware		Requires MT8821C-001
MT8821C-008	LTE Measurement Hardware		
MT8821C-011	Audio Board		
MT8821C-012	Parallel Phone Measurement Hardware*2		
MT8821C-019	Extended RF 3.8 GHz to 6 GHz		
MT8821C-025	2nd RF for Phone1		
MT8821C-026	3rd RF for Phone1		Requires MT8821C-025
MT8821C-027	4th RF for Phone1		Requires MT8821C-026
MT8821C-028	2nd RF for Phone2		Requires MT8821C-012
MT8821C-029	3rd RF for Phone2		Requires MT8821C-028
MT8821C-030	4th RF for Phone2		Requires MT8821C-029
MT8821C-043	CDMA2000 Time Offset CAL for GPS SG		Requires MT8821C-003 and MX882102C
	Retrofit options*3		
MT8821C-□01	W-CDMA Measurement Hardware Retrofit		
MT8821C-□02	TDMA Measurement Hardware Retrofit		
MT8821C-□03	CDMA2000 Measurement Hardware Retrofit*		
MT8821C-□07	TD-SCDMA Measurement Hardware Retrofit		Requires MT8821C-001
MT8821C-□08	LTE Measurement Hardware Retrofit		
MT8821C-□11	Audio Board Retrofit		
MT8821C-□12	Parallel Phone Measurement Hardware Retro	fit*2	
MT8821C-□43	CDMA2000 Time Offset CAL for GPS SG Retrof	it	Requires MT8821C-003 and MX882102C
	Software options		
MX882100C	W-CDMA Measurement Software		Requires MT8821C-001
MX882100C-001	W-CDMA Voice Codec		Requires MT8821C-011 and MX882100C
MX882100C-002	W-CDMA External Packet Data		Requires MX882100C
MX882100C-003	W-CDMA Video Phone Test*4		Requires MX882100C
MX882100C-005	W-CDMA A-GPS		Requires MX882100C
MX882100C-019	W-CDMA HSPA Measurement Software*4		Requires MX882100C
MX882100C-032	DC-HSDPA Measurement Software		Requires MT8821C-001 (2 sets), MT8821C-012, MX882100C and MX882100C-019
MX882100C-033	DC-HSUPA Measurement Software		Requires MX882100C-032
MX882100C-034	4C-HSDPA Measurement Software		Requires MX882100C-032
MX882170C	W-CDMA Ciphering Software*4		Requires MX882100C
MX882101C	GSM Measurement Software		Requires MT8821C-002
MX882101C-001	GSM Voice Codec		Requires MT8821C-011 and MX882101C
MX882101C-002	GSM External Packet Data		Requires MX882101C
MX882101C-005	GSM A-GPS		Requires MX882101C
MX882101C-011	EGPRS Measurement Software		Requires MX882101C
MX882102C	CDMA2000 Measurement Software		Requires MT8821C-003
MX882102C-001	CDMA2000 Voice Codec		Requires MT8821C-011 and MX882102C
MX882102C-002	CDMA2000 External Packet Data		Requires MX882102C
MX882107C	TD-SCDMA Measurement Software		Requires MT8821C-007
MX882107C-001	TD-SCDMA Voice Codec		Requires MT8821C-011 and MX882107C
MX882107C-002	TD-SCDMA External Packet Data		Requires MX882107C
MX882107C-003	TD-SCDMA Video Phone Test		Requires MX882107C
MX882107C-011	TD-SCDMA HSDPA Measurement Software		Requires MX882107C
MX882107C-012	TD-SCDMA HSDPA Evolution Measurement Sof	tware	Requires MX882107C-011
MX882107C-021	TD-SCDMA HSUPA Measurement Software		Requires MX882107C-011

# **Radio Communication Analyzer MT8821C Ordering Information**

Model/Order No.	Name	Remarks
MX882112C	LTE FDD Measurement Software	Requires MT8821C-008
MX882112C-006	LTE FDD IP Data Transfer	Requires MX882112C
MX882112C-010	LTE FDD Anchor For 5G NSA	Requires MT8000A and MX882112C
MX882112C-011	LTE FDD 2×2 MIMO DL	Requires MT8821C-012 and MX882112C
MX882112C-012	LTE FDD 4×4 MIMO DL	Requires MT8821C-026, MT8821C-029 and MX882112C-011
MX882112C-016	LTE FDD CS Fallback to W-CDMA/GSM	Requires MX882112C and MX882100C or MX882101C
MX882112C-017	LTE FDD CS Fallback to CDMA2000	Requires MX882112C and MX882102C
MX882112C-021	LTE-Advanced FDD DL CA Measurement Software	Requires MT8821C-025 and MX882112C
MV0024426 022	LTE A L. LEDD III CAAA	Requires MT8821C-028 when MX882112C-011 installed
MX882112C-022	LTE-Advanced FDD UL CA Measurement Software	Requires MX882112C-021
MX882112C-026	LTE-Advanced FDD DL CA IP Data Transfer LTE-Advanced FDD DL CA 3CCs Measurement Software	Requires MX882112C-006 and MX882112C-021
MX882112C-031	LTE-Advanced FDD DL CA 3CCS Measurement Software	Requires MT8821C-008 (2 sets), MT8821C-026 and MX882112C-021
MX882112C-036	LTE-Advanced FDD DL CA 3CCs IP Data Transfer	Requires MT8821C-029 when MX882112C-011 installed
MX882112C-036	LTE-Advanced FDD DL CA 3CCs IP Data Transfer	Requires MX882112C-026 and MX882112C-031
WIX002112C-041	LTE-Advanced FDD DL CA 4CCS Weasdrenient Software	Requires MT8821C-027 and MX882112C-031
MX882112C-046	LTE-Advanced FDD DL CA 4CCs IP Data Transfer	Requires MT8821C-030 when MX882112C-011 installed Requires MX882112C-036 and MX882112C-041
MX882112C-040	LTE-Advanced FDD DL CA 5CCs Measurement Software	Requires MT8821C-012 and MX882112C-041
MX882112C-051	LTE-Advanced FDD DL CA 6CCs Measurement Software	Requires MX882112C-051
MX882112C-001	LTE-Advanced FDD DL CA 7CCs Measurement Software	Requires MX882112C-061
MX882112C-071	LTE-Advanced FDD DL CA 8CCs Measurement Software	Requires MX882112C-001
MX882113C	LTE TDD Measurement Software	Requires MT8821C-008
MX882113C-006	LTE TDD IP Data Transfer	Requires MX882113C
MX882113C-010	LTE TDD Anchor For 5G NSA	Requires MT8000A and MX882113C
MX882113C-011	LTE TDD 2×2 MIMO DL	Reguires MT8821C-012 and MX882113C
MX882113C-012	LTE TDD 4×4 MIMO DL	Reguires MT8821C-026, MT8821C-029 and MX882113C-011
MX882113C-016	LTE TDD CS Fallback to W-CDMA/GSM	Reguires MX882113C and MX882100C or MX882101C
MX882113C-017	LTE TDD CS Fallback to CDMA2000	Reguires MX882113C and MX882102C
MX882113C-018	LTE TDD CS Fallback to TD-SCDMA/GSM	Reguires MX882113C and MX882101C or MX882107C
MX882113C-021	LTE-Advanced TDD DL CA Measurement Software	Reguires MT8821C-025 and MX882113C
		Reguires MT8821C-028 when MX882113C-011 installed
MX882113C-022	LTE-Advanced TDD UL CA Measurement Software	Reguires MX882113C-021
MX882113C-026	LTE-Advanced TDD DL CA IP Data Transfer	Reguires MX882113C-006 and MX882113C-021
MX882113C-031	LTE-Advanced TDD DL CA 3CCs Measurement Software	Requires MT8821C-008 (2 sets), MT8821C-026 and MX882113C-021 Requires MT8821C-029 when MX882113C-011 installed
MX882113C-036	LTE-Advanced TDD DL CA 3CCs IP Data Transfer	Reguires MX882113C-026 and MX882113C-031
MX882113C-041	LTE-Advanced TDD DL CA 4CCs Measurement Software	Requires MT8821C-027 and MX882113C-031
		Requires MT8821C-030 when MX882113C-011 installed
MX882113C-046	LTE-Advanced TDD DL CA 4CCs IP Data Transfer	Requires MX882113C-036 and MX882113C-041
MX882113C-051	LTE-Advanced TDD DL CA 5CCs Measurement Software	Requires MT8821C-012 and MX882113C-041
MX882113C-061	LTE-Advanced TDD DL CA 6CCs Measurement Software	Requires MX882113C-051
MX882113C-071	LTE-Advanced TDD DL CA 7CCs Measurement Software	Requires MX882113C-061
MX882113C-081	LTE-Advanced TDD DL CA 8CCs Measurement Software	Requires MX882113C-071
MX882115C	W-CDMA HSPA Evolution IP Data Transfer	Requires MT8821C-008
MX882115C-001	DC-HSDPA IP Data Transfer	Requires MX882115C
MX882116C	LTE Category M1 Measurement Software	Requires MT8821C-008
MX882116C-006	LTE Category M1 IP Data Transfer	Requires MX882116C
MX882117C	NB-IoT Measurement Software	Requires MT8821C-008
MX882117C-001	NB-IoT Category NB-2 Measurement Software	Requires MX882117C
MX882117C-006	NB-IoT IP Data Transfer	Requires MX882117C
MX882120C	Sequence Measurement Software	D
MX882120C-001	W-CDMA Measurement Software	Requires MX882120C
MX882120C-002	GSM Measurement Software	Requires MX882120C
MX882120C-003	CDMA20000 Measurement Software	Requires MX882120C
MX882120C-004	LTE Measurement Software	Requires MX882120C
MX882120C-005	TD-SCDMA Measurement Software	Requires MX882120C
MX882132C	CDMA2000 Measurement Software Lite	
MX882136C	1xEV-DO Measurement Software Lite	
MX882142C	LTE FDD Measurement Software Lite LTE TDD Measurement Software Lite	
MX882143C MX882164C		Doquiros MY882112C for LTE EDD, roquiros MY882112C for LTE EDD
IVIA002 104C	LTE VoLTE Echoback	Requires MX882112C for LTE FDD, requires MX882113C for LTE TDD
	Upgrade kits*3	
MT8821C-UG□01	SPM Upgrade Kit from MT8820C	
MT8821C-UG□02	PPM Upgrade Kit from MT8820C	
MT0021C LIC - 02	SPM Upgrade Kit from MT8820C with MX88207xC	
MT8821C-UG□03		
MT8821C-UG 04 MT8821C-UG011	PPM Upgrade Kit from MT8820C with MX88207xC Software Upgrade Kit	Required for additional purchase of software options, etc.

# **Radio Communication Analyzer MT8821C Ordering Information**

Model/Order No.	Name	Remarks
	Warranty service	
MT8821C-ES210	2 years Extended Warranty Service	
MT8821C-ES310	3 years Extended Warranty Service	
MT8821C-ES510	5 years Extended Warranty Service	
	Application parts	
P0035B	W-CDMA/GSM Test USIM	
P0035B7	W-CDMA/GSM Test USIM*5	Micro UICC size
P0135A6	Anritsu Test UICC GA*5, *6	Nano UICC size
P0135A7	Anritsu Test UICC GA*5, *6	Micro UICC size
P0135B6	Anritsu Test UICC GA*5, *6	Nano UICC size
P0135B7	Anritsu Test UICC GA*5, *6	Micro UICC size
P0250A6	Anritsu Test UICC GT*5, *6	Nano UICC size
P0250A7	Anritsu Test UICC GT*5, *6	Micro UICC size
P0250B6	Anritsu Test UICC GT*5, *6	Nano UICC size
P0250B7	Anritsu Test UICC GT*5, *6	Micro UICC size
P0260A6	Anritsu Test UICC GM*5, *6	Nano UICC size
P0260A7	Anritsu Test UICC GM*5, *6	Micro UICC size
P0260B6	Anritsu Test UICC GM*5, *6	Nano UICC size
P0260B7	Anritsu Test UICC GM*5, *6	Micro UICC size
P0435A6	Anritsu Test UICC GA for eDRX*5	Nano UICC size (for eDRX test)
P0435A7	Anritsu Test UICC GA for eDRX*5	Micro UICC size (for eDRX test)
A0058A	Handset	
P0031A	USB Memory	
Z0541A	USB Mouse	
Z0975A	Keyboard	USB connection
Z1898A	Connector Cap	
J1643A	U Link	N-P · UT-141 · SMA-P (for connecting Phone 2 Main1 - SG input)
J1644A	U Link	N-P · UT-141 · SMA-P (for connecting Phone 2 Main1 - Monitor)
10004	Coaxial Adaptor	The state of the same connecting the same and the same connecting
J1195A	PP2S Output Cable	
J1249	CDMA2000 Cable	D-sub (15-pin, P-type) · D-sub (15-pin, P-type), used in combination with J1267
,,	25.111 12000 00010	(sold separately)
J1267	CDMA2000 Cross Cable	D-sub (9-pin, P-type) · D-sub (9-pin, P-type), reverse cable used in combination
		with J1249 (sold separately)
I1606A	Cable	D-sub (15-pin, P-type) · D-sub (15-pin, P-type) · D-sub (15-pin, P-type)
J0576B	Coaxial Cord, 1 m	N-P · 5D-2W · N-P
J0576D	Coaxial Cord, 2 m	N-P · 5D-2W · N-P
J0127A	Coaxial Cord, 1 m	BNC-P · RG58A/U · BNC-P
J0127C	Coaxial Cord, 0.5 m	BNC-P · RG58A/U · BNC-P
J0007	GPIB Cable, 1 m	
10008	GPIB Cable, 2 m	
J1261A	Ethernet Cable (Shield Type)	1 m, straight
J1261B	Ethernet Cable (Shield Type)	3 m, straight
MN8110B	I/O Adapter	For call processing I/O
B0332	Joint Plate	4 pcs/set
B0703A	Rack Mount Kit (MT8821C)	
B0701A	Carrying Case	Hard type (with protective cover and casters)
B0702A	Carrying Case	Hard type (with protective cover, without casters)
Z1858A	Divider	2-way divider
Z1859A	Divider	3-way divider
J0322A	Coaxial Cord, 0.5 m	SMA-P · SMA-P, DC to 18 GHz, $50\Omega$
J0322B	Coaxial Cord, 0.5 III	SMA-P · SMA-P, DC to 18 GHz, $50\Omega$
J0322C	Coaxial Cord, 1.5 m	SMA-P · SMA-P, DC to 18 GHz, $50\Omega$
الاعدد		
10333D		
J0322D J1398A	Coaxial Cord, 2.0 m N-SMA ADAPTOR	SMA-P · SMA-P, DC to 18 GHz, 50Ω

**<sup>★</sup>**1: RoHS not supported at MT8821C-□03, MT8821C-□05 installation.

All the measurement hardware can be installed simultaneously.

- **★**3: MT8821C- □ ##
  - □: Select from the following according to the option type.
    - 1: Retrofit option (Must be returned to factory in Japan)
    - 2: Retrofit option (Must be returned to service center outside of Japan)
- ★4: For UE connectivity, contact your Anritsu sales representative.
- ★5: A commercial SIM adapter CANNOT be used. If used, it may jam and break in the UE.
- ★6: Refer to the P0135Ax/P0250Ax/P0260Ax/P0135Bx/P0250Bx/P0260Bx leaflet for details.

Parallelphone™ is a trademark of Anritsu Corporation.

<sup>\*2:</sup> The following measurement hardware support the Parallelphone measurement option: MT8821C-001, MT8821C-002, MT8821C-003, MT8821C-007 and MT8821C-008.



Specifications are subject to change without notice.

# United States

# **Anritsu Americas Sales Company**

450 Century Parkway, Suite 190, Allen, TX 75013, Ú.S.A.

Phone: +1-800-Anritsu (1-800-267-4878)

# Anritsu Electronics Ltd.

700 Silver Seven Road, Suite 120, Kanata, Ontario K2V 1C3 Canada Phone: +1-613-591-2003 Fax: +1-613-591-1006

# Anritsu Eletronica Ltda.

Praca Amadeu Amaral, 27 - 1 Andar 01327-010 - Bela Vista - Sao Paulo - SP, Brazil Phone: +55-11-3283-2511 Fax: +55-11-3288-6940

# Anritsu Company, S.A. de C.V.

Blvd Miguel de Cervantes Saavedra #169 Piso 1, Col. Granada Mexico, Ciudad de Mexico, 11520, MEXICO Phone: +52-55-4169-7104

# United Kingdom Anritsu EMEA Ltd.

200 Capability Green, Luton, Bedfordshire, LU1 3LU, U.K. Phone: +44-1582-433200 Fax: +44-1582-731303

# France

# Anritsu S.A.

12 avenue du Québec, Bâtiment Iris 1- Silic 612, 91140 VILLEBON SUR YVETTE, France Phone: +33-1-60-92-15-50 Fax: +33-1-64-46-10-65

# Germany

# Anritsu GmbH

Nemetschek Haus, Konrad-Zuse-Platz 1 81829 München, Germany Phone: +49-89-442308-0 Fax: +49-89-442308-55

# Anritsu S.r.l.

Via Elio Vittorini 129, 00144 Roma, Italy Phone: +39-6-509-9711 Fax: +39-6-502-2425

# Sweden

## Anritsu AR

Isafjordsgatan 32C, 164 40 KISTA, Sweden Phone: +46-8-534-707-00

# Finland

# Anritsu AB

Teknobulevardi 3-5, FI-01530 VANTAA, Finland Phone: +358-20-741-8100 Fax: +358-20-741-8111

# • Denmark

# Anritsu A/S

c/o Regus Fairway, Arne Jacobsens Allé 7, 5th floor 2300 Copenhagen S, Denmark Phone: +45-7211-2200

# Russia

# Anritsu EMEA Ltd.

# Representation Office in Russia Tverskaya str. 16/2, bld. 1, 7th floor.

Moscow, 125009, Russia Phone: +7-495-363-1694 Fax: +7-495-935-8962

# Spain

# Anritsu EMEA Ltd.

# **Representation Office in Spain**

Paseo de la Castellana, 141. Planta 5, Edificio Cuzco IV 28046, Madrid, Spain Phone: +34-91-572-6761

# United Arab Emirates Anritsu EMEA Ltd.

# **Dubai Liaison Office**

902, Aurora Tower, P O Box: 500311- Dubai Internet City Dubai, United Arab Emirates Phone: +971-4-3758479 Fax: +971-4-4249036

# India

# **Anritsu India Private Limited**

6th Floor, Indiqube ETA, No.38/4, Adjacent to EMC2, Doddanekundi, Outer Ring Road, Bengaluru – 560048, India Phone: +91-80-6728-1300 Fax: +91-80-6728-1301

# Singapore

# Anritsu Pte. Ltd.

11 Chang Charn Road, #04-01, Shriro House Singapore 159640 Phone: +65-6282-2400 Fax: +65-6282-2533

# • P.R. China (Shanghai) Anritsu (China) Co., Ltd.

Room 2701-2705, Tower A, New Caohejing International Business Center No. 391 Gui Ping Road Shanghai, 200233, P.R. China Phone: +86-21-6237-0898 Fax: +86-21-6237-0899

# • P.R. China (Hong Kong)

# Anritsu Company Ltd.

Fax: +852-2301-3545

# Japan

# **Anritsu Corporation**

8-5, Tamura-cho, Atsugi-shi, Kanagawa, 243-0016 Japan Phone: +81-46-296-6509 Fax: +81-46-225-8352

# Korea

# Anritsu Corporation, Ltd.

5FL, 235 Pangyoyeok-ro, Bundang-gu, Seongnam-si, Gyeonggi-do, 13494 Korea Phone: +82-31-696-7750 Fax: +82-31-696-7751

# Australia

# Anritsu Pty. Ltd.

Unit 20, 21-35 Ricketts Road, Mount Waverley, Victoria 3149, Australia Phone: +61-3-9558-8177 Fax: +61-3-9558-8255

# Taiwan

# **Anritsu Company Inc.**

7F, No. 316, Sec. 1, NeiHu Rd., Taipei 114, Taiwan Phone: +886-2-8751-1816 Fax: +886-2-8751-1817